



# **School Choice**

**Board of Education Meeting** May 17, 2023

#### **School of Choice Office**

To provide and support families with a clear and transparent timeline of events and activities related to the High School (HS) and Middle School/K-8 (MSK8) school selection process.

- Timeline Shift
- Online enrollment for new / returning to Long Beach Unified School District (LBUSD) students
- Increase presence at School of Choice (SOC) and community events
- Middle school collaboration and training

The School of Choice timeline shifted to accommodate:

- Choice Events afterWinter Break
- Inclusion of 8th grade
   Fall Semester grades
   with the Grade Point
   Average (GPA)
   calculation

#### **Impact**

- Increase in student engagement at middle school
- Increase attendance at SOC events
- Students had an opportunity to improve GPA before the choice process



#LetsEngage

Online enrollment required for incoming 6th and 9th grade students **entering or returning** to LBUSD for fall 2023.

- Parents did not have to submit documentation twice
- Sites have accurate records
- Process established for late applicants to make SOC selections





#### Available Pathways and Programs (as of 5/2/23)

Industry Area	High Schools and Pathways / Programs	
Arts, Media and Entertainment	Cabrillo HS: SACMAA     Lakewood HS: DMAC     Renaissance HS: Renaissance Arts	
Business and Finance / Marketing	Cabrillo HS: AGL	
Engineering / Architecture	<ul> <li>Cabrillo HS: CED</li> <li>Jordan HS: ACE</li> <li>McBride HS: Engineering *</li> <li>Sato HS: Engineering and Biomedical *</li> </ul>	
Health, Science and Medicine	<ul> <li>Lakewood HS: HOSM</li> <li>McBride HS: Health - Medical *</li> <li>Sato: Engineering and Biomedical *</li> </ul>	
Hospitality and Tourism / Culinary Arts	Browning HS: Hosp/Tour/Rec Early College (AA in Hospitality)	
Public Services (Government, Law and Human Services)	Cabrillo HS: Cal-J     McBride HS: CJI*	
Technology	Lakewood: ATM	
Environmental Resources	Lakewood HS: Odyssey	
Liberal Arts and Magnet Programs	Lakewood HS: Merit Scholars *	

<sup>\*</sup> Entrance Requirements (minimum GPA, Algebra or SBAC scores required)

Choice Office attended all 11
Site Nights / Site Visits,
community engagement events
and private school meetings

- Provide direct customer service
- Establish relationships with parents and community members
- Consistent messaging from the School of Choice office



Support for middle schools with low rates of application completion

#### **Impact**

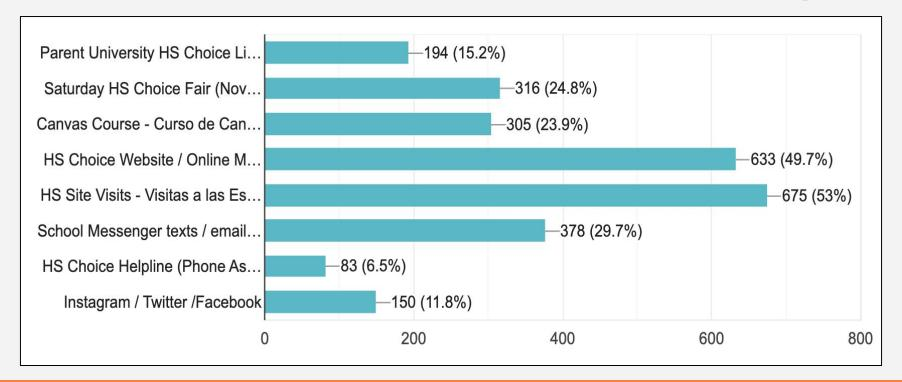
**5%** increase in the number of completed applications overall.

#### Middle School Increases

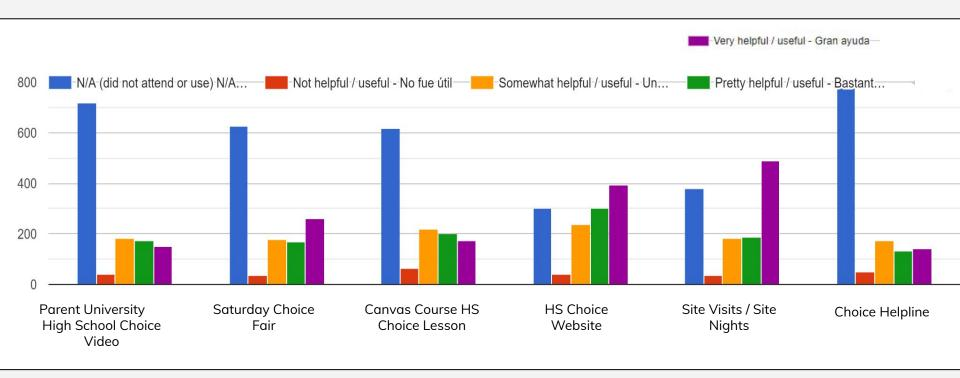
	2022	2023
Hamilton	80%	90.69%
Lindbergh	89.08%	97.8%
Franklin	90.6%	98.1%
Washington	90.5%	94.8%



#### **Question: Which Choice Process Resources Did You Use / Participate In?**



#### **Question: Rate Usefulness of Choice Process Resources**



- Resident Priority / Online Enrollment
- Improvements to the online application
- Accurate student data of current 8th graders
- Granted more "choices"

SOC placement prioritized residents and current LBUSD students over students residing outside of LBUSD

- LBUSD students and families remain our priority
- Improved master calendar schedules based on fully enrolled students



Added a "pop up" alert to online application for impacted pathways and programs based on 2 year trend.

CAMS

#### **Impact**

- Parents made aware of possible impacted selections to make informed decisions
- Spread of Pathway/Program selection across sites.

Lakewood High School Applied Technology Magnet Default Pathway

Note

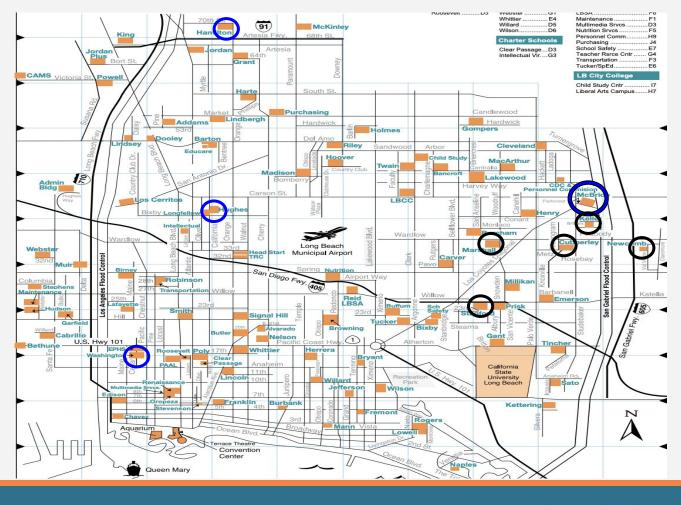
You are choosing a pathway that is often selected and space may be limited. Not all applicants will be accepted and priority is given to residents.

Add Program Cancel

#### **2023 Incoming 9th Graders**

#### McBride HS

Middle School	Difference
Cubberley	+17
Hamilton	+6
Hughes	+15
Keller	+12
Marshall	+8
Newcomb	+14
Stanford	+12
Washington	+11



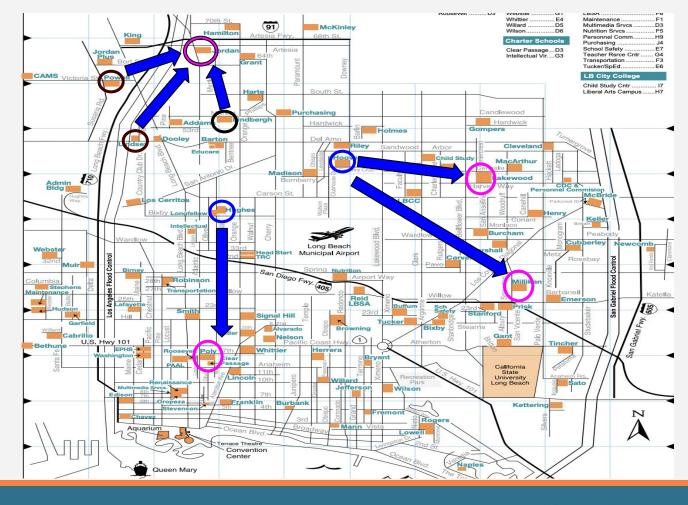
Outreach to students who did not submit an application

- Increased number of students who made a selection rather than being automatically placed
- Identified gaps in enrollment



## Previous Trends in HS Placement

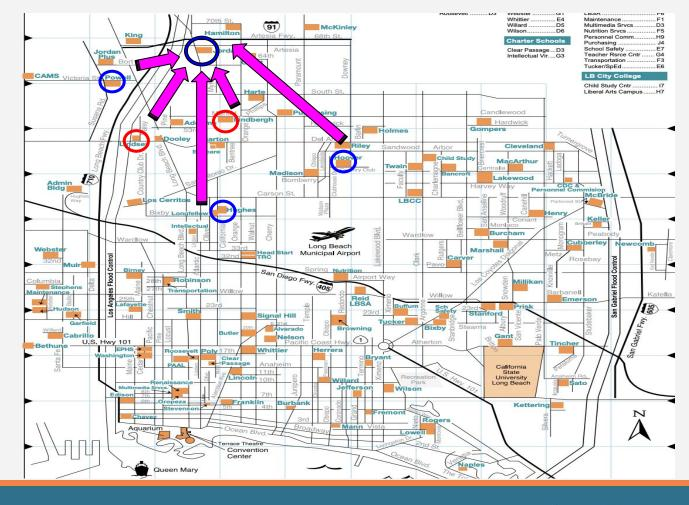
Middle School	High School
Hughes	To Poly
Hoover	To Lakewood and Millikan
Powell	To Jordan
Lindsey	To Jordan
Lindbergh	To Jordan



#### 2023 New Trend

#### **Jordan HS**

Middle School	Difference
Hughes	+10
Hoover	+6
Powell	+15
Lindsey	-7
Lindbergh	-33



Increased placement in 1st, 2nd and 3rd choice programs / pathways

- More students are placed at a choice selection
- Fewer students relegated to high school of residence when selecting to attend other schools
- Increased diversity across our district



#### **HS Choice Placement Rates**

PLACEMENT RATE	2023	2022
First Choice	88.1%	92.6%
Second Choice	7.3%	2.7%
Third Choice (can be HSOR)	1.8%	0.5%
Fourth Choice (typically HSOR)	2.8%	4.2%
*** Appeals: 45% granted		

### **Ethnicities for Completed Applications**

	First Choice Placement	Second Choice Placement	Third / Fourth Choice Placement
Black	10.4%	9.4%	17.6%
Latino/a/x	59.3%	55.6%	61.7%
White	12.9%	10.6%	4%
Asian	6.4%	4.7%	5.8%
Filipino	2.6%	5.2%	5.3%
Pacific Islander	0.9%	1.5%	1.9%
Multiple	6.7%	12.5%	3.4%
Indigenous	0.3%	0%	0.05%
Declined to State	0.5%	0.5%	0.25%
TOTAL	100%	100%	100%

### **Next Steps**

- HS Choice Fair to offer interactive workshop breakout sessions
- Engaging our marginalized families to include collaboration with other departments on outreach strategies

# Thank you



#LetsEngage